

Assembly Instructions

Thank you for purchasing a Birlea product.

For a chance to win a *Love 2 Shop* voucher simply post a picture of your new product on your preferred social channels tagging Birlea Furniture and using the hashtag **#ShareYourStyle** and **#Birlea**. One winner will be selected at random each month.

To view our full terms and conditions please visit our website. www.birlea.com

Are you happy with your purchase?

Yes: That's great, we would love to hear more from you. Please leave us a review on our social media channels or Trustpilot. Your feedback will be greatly appreciated.

No: If for any reason there is something missing, indifferent or incorrect with your order, please contact the retailer you purchased the item from. We will work with the retailer to resolve your issue as quickly as possible.











www.birlea.com

The maximum allowable weight of the chair is 110KG.





Factory ID: Manufactured in China Date of Manufacture: 0123 (MMYY)

COMPUTER GAMING CHAIR

Product Code: DIS-AVNCGCH / DIS-MARCGCH DIS-STWRECGCH / DIS-STWBLUCGCH

BIRLEA FURNITURE LTD UNIT 6A-1,WEST MEADOW RISE, DONINGTON, DERBYSHIRE, DE74 2HL

CERTIFICATION LABEL

This chair model has been tested by an independent laboratory and is in compliance with EN 1335-2:2018 - Office Furniture – Office Work Chair - Part 2: Safety Requirements.

Chair type: Type C



ASSEMBLY INSTRUCTION COMPUTER GAMING CHAIR

IMPORTANT! READ CAREFULLY AND KEEP FOR FUTURE REFERENCE

Assembly to be carried out by a competent adult only.

Assemble the furniture on a soft level surface to avoid damaging the product or your floor.

During assembly children should be kept away from the product due to the possible risk of injury.

Do not use the chair unless all screws are fully tightened, check this every 3 months and re-tighten if necessary.

Only trained personnel may replace or repair seat height adjustment components with energy accumulators.

For safety reasons the castors are designed to lock automatically, when the chair is not in use. The lock is released automatically when the seat is loaded.

Ensure that fingers and legs are clear of all adjustments when adjusting this product.

Do not use this chair as a stepladder.

Use this product only for seating one person at a time.

This chair is tested for domestic use. Tested for 110 kg.

Care and Maintenance of your Furniture

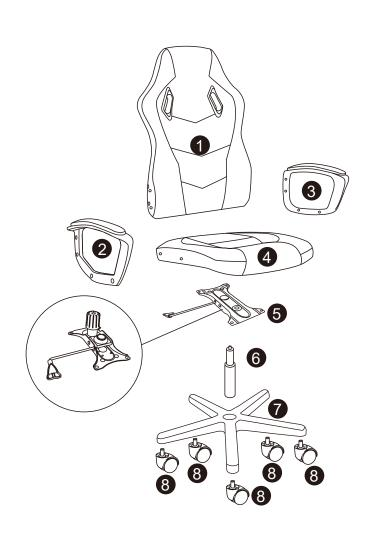
Wipe clean with a damp cloth. Use only clean water.

Dust and dirt can be vacuum cleaned or wiped with a clean soft cloth.

Do not use detergents, solvents or other chemicals on surface as this may cause discoloration.

CAUTION: FREQUENT EXPOSURE TO DIRECT SUNLIGHT OR SIMILAR SOURCES MAY CAUSE THE SURFACE TO DISCOLOUR OR FADE.



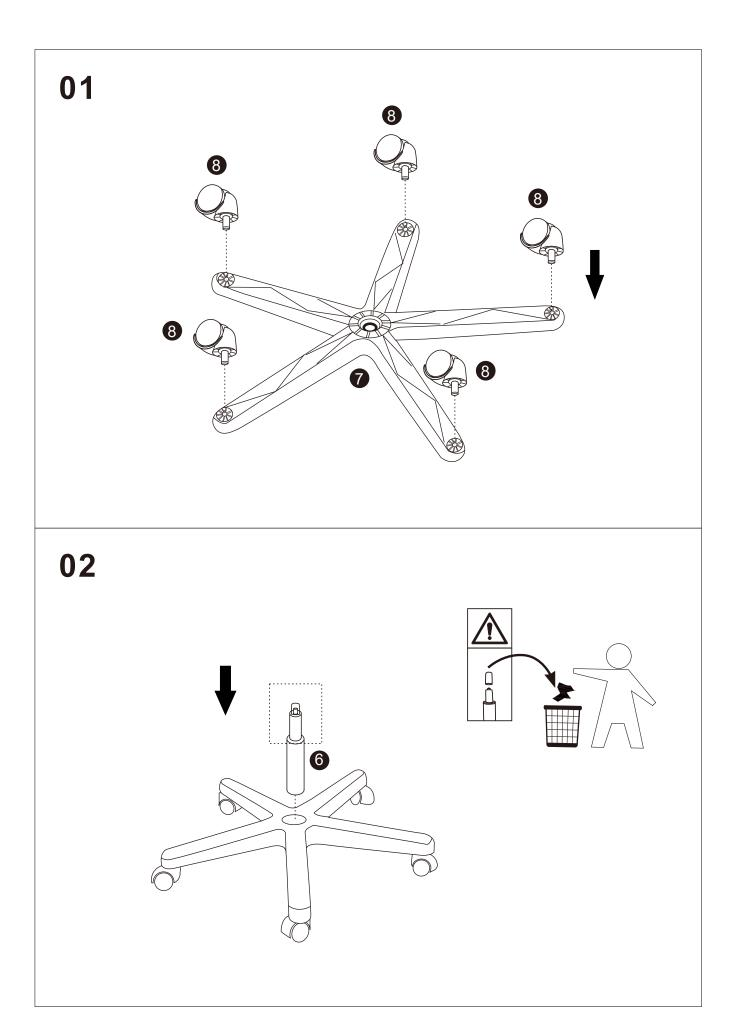


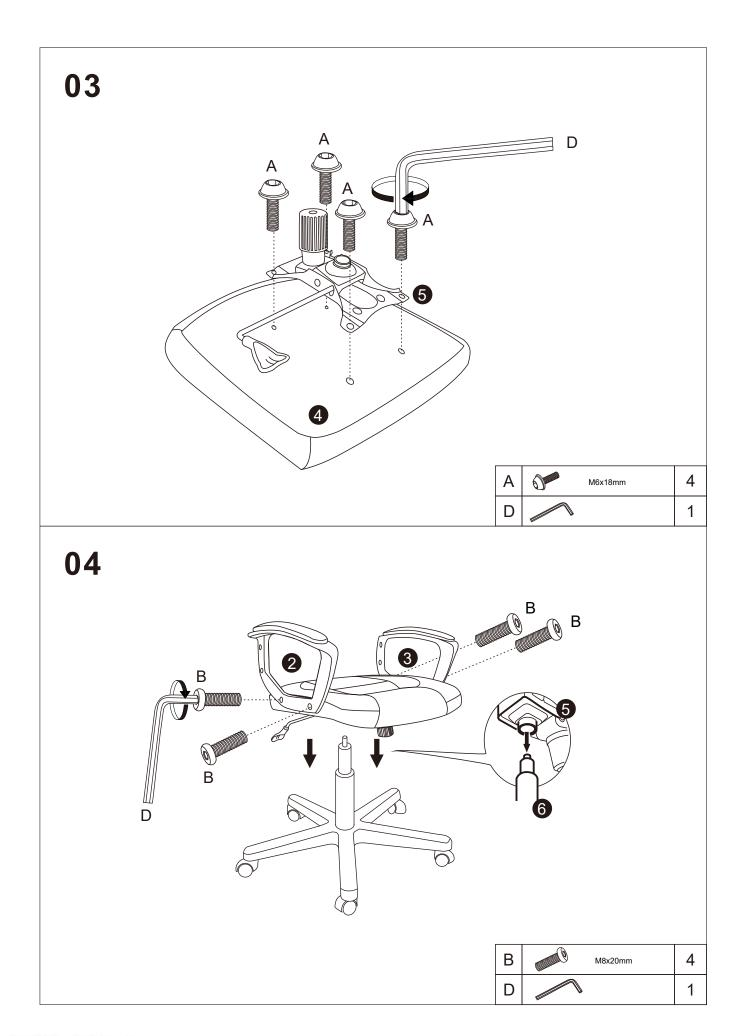
Parts List										
PART	DESCRIPTION	QTY	BOX	PART	DESCRIPTION	QTY	BOX			
1	Backrest	1	1	6	Gas Lift	1	1			
2	Right Armrest	1	1	7	Star Base	1	1			
3	Left Armrest	1	1	8	Castor	5	1			
4	Seat Cushion	1	1			-				
5	Mechanism	1	1							

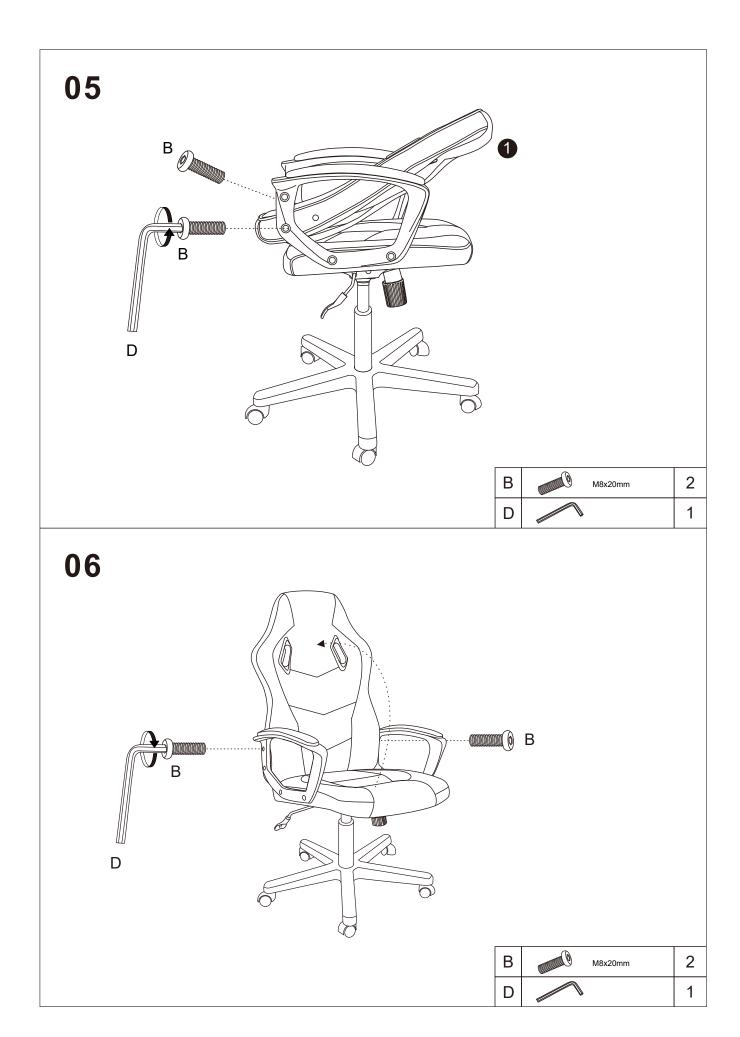
HARDWARE (IN BOX 1)

Α		M6x18mm	4	
В	O MANAGEMENT	M8x20mm	8	

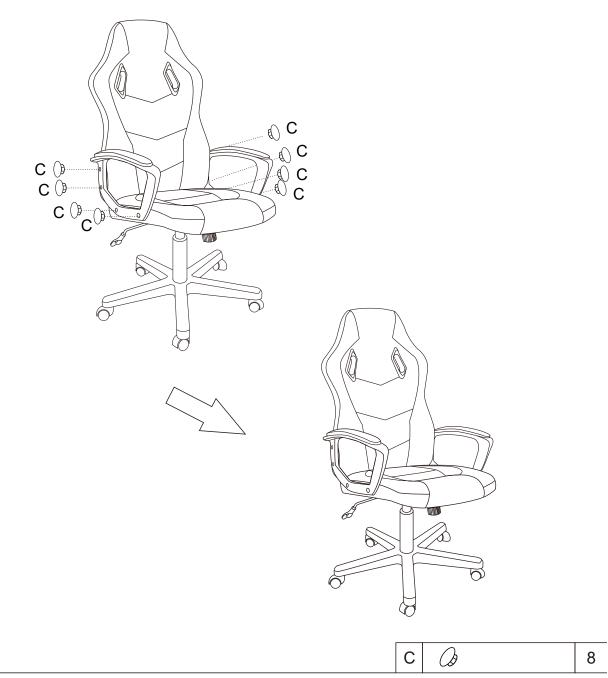








07





⚠ WARNING!

Do NOT place this chair near heat sources, windows or under the sunshine.

Do NOT use the chair if any part is broken, torn or missing and use only spare parts approved by the manufacturer.

Additional Information:

- For complete product information, images and dimension diagrams please visit the website www.birlea.com
- If you have any issues with your item please contact the retailer directly you purchased it from who will be able to resolve any issues with Birlea.
- Why don't you send us photos of your assembled furniture to <u>info@birlea.com</u> to be shared in our #birleahome feature on Instagram.